



Block or warn on below selling price – 1.0



Alpha Automation Pvt. Ltd.

Head Office

104-The Grand Apurva, Nr. Hotel Fortune Palace,

Nr. Digjam Circle, Airport Road - JAMNAGAR -Gujarat (India)

Phone No.: +91-288-2713956/57/58, 9023726215/16, 9099908115, 9825036442

Email : mail@aaplautomation.com

Branch Office

Rajkot : 807-Dhanrajni Complex, Nr. Hotel Imperial Palace, Dr. Yagnik

Road, RAJKOT (Gujarat).

Gandhidham: 92-GMA Building, 2nd Floor, Plot No. -297, Sector-12B.

GANDHIDHAM (Gujarat)

Block or Warn on below selling Price. 1.0



© 2020 Alpha Automation Pvt. Ltd. All rights reserved.

Tally, Tally 9, Tally. ERP, Tally. ERP 9, Shoper, Shoper 9, Shoper POS, Shoper HO, Shoper 9 POS, Shoper 9 HO, TallyDeveloper, Tally. Server 9, Tally Developer, Tally. Developer 9, Tally. NET, Tally Development Environment, TallyPrime, TallyPrimeDeveloper, TallyPrime Server, Tally Extender, Tally Integrator, Tally Integrated Network, Tally Service Partner, TallyAcademy & Power of Simplicity are either registered trademarks or trademarks of Tally Solutions Pvt. Ltd. in India and/or other countries. All other trademarks are properties of their respective owners.

Version: Alpha Automation Pvt. Ltd. / Block or Warn on below selling Price / 1.0 / Nov-2020



Block or Warn Below Selling Price - 1.0

Introduction

This module enables user to Give warning or Block the Sales Rate in Sales voucher when sales price is entered below the selling price.

Benefits

• This add-on facilitates the user to Control the Sales price.

What's New?

• Compatible with TallyPrime

Important!

Take back up of your company data before activating the Add-on.

Once you try/purchase an Add-on, follow the steps below to configure the Add-on and use it.

Installation

- 1. Copy the TCP file in TallyPrime Folder.
- 2. Gateway of Tally → F1 (Help) → TDL & Add-on → F4 (Manage Local TDL) → Select Yes in Load TDL on Startup and give the file name of TCP File. After pressing the Enter Key will show TDL Status which should be as Loaded.

System requirements:

No additional hardware / software infrastructure is required for executing and operation this applications module



1. Activate the Add-on.

For TallyPrime Release 1.0

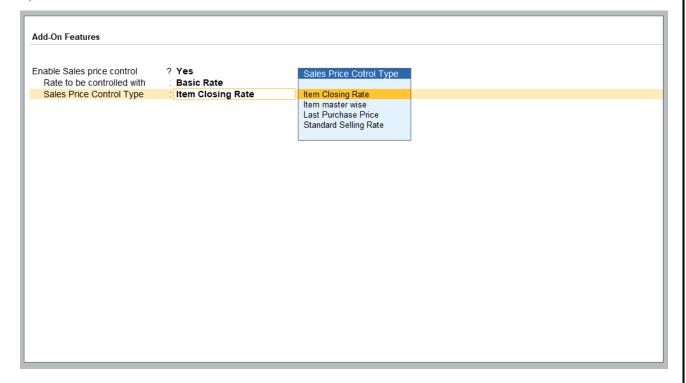
Go to Gateway of Tally → F1: Help → TDL & Add-On → F6: Add-On Features. Alternatively, you may press CTRL + ALT + T from any menu to open TDL Management report and then press F6: Add-On Features

Set "Yes" to the options "Enable Sales price control?"

Also User will have to select Rate to be controlled (Either with Basic Rate or with tax paid Rate). If he selects Option as Basic Rate then Rate will be Controlled with Rate Field of Voucher Entry and if he selects option Tax Paid Rate then Rate will be with Incl. of Tax Rate Field of Voucher Entry.

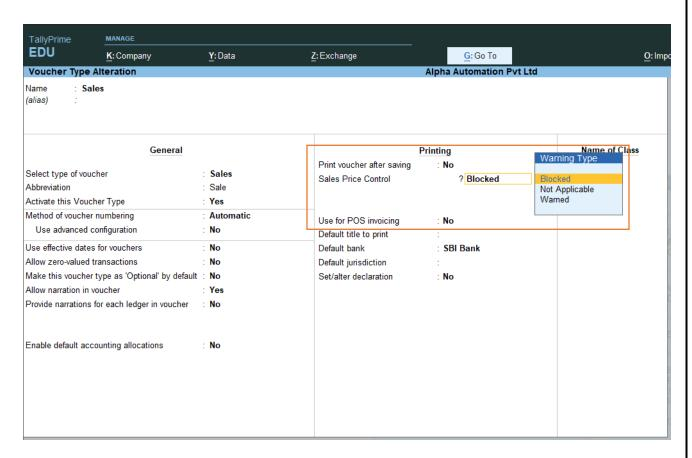
This module gives the 4 Options of Selected the Sales Control Price as show below.

- 1) Item Closing Rate Generated by Tally in Stock Summary
- 2) Manual Rate defined by User in Stock Item Master
- 3) Last Purchase Rate entered in Purchase Voucher
- 4) Standard Sales Price defined in Stock Item Master



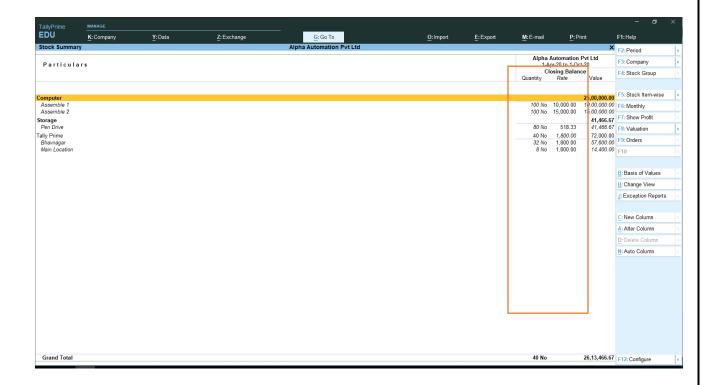


2. Go to Gateway of Tally > Alter/Create Sales Voucher Type and select sales price control option.

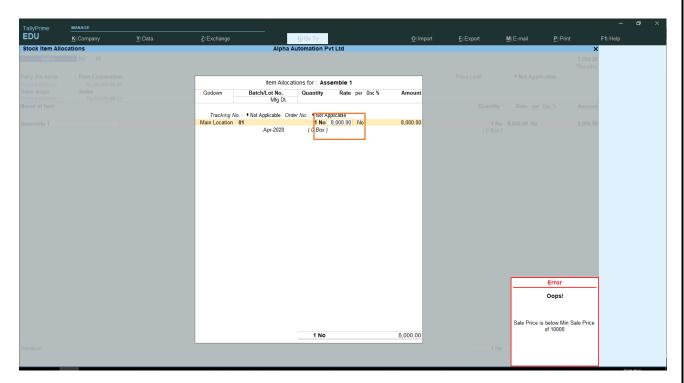




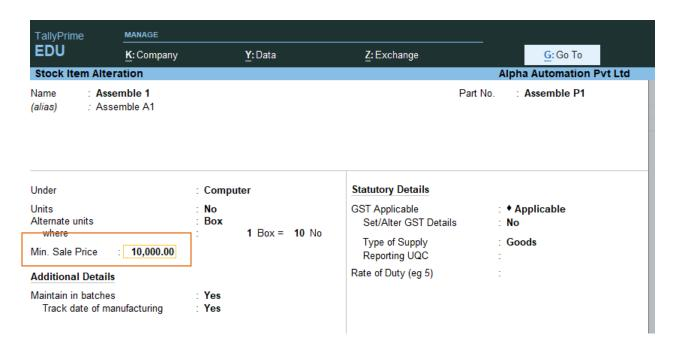
3. Control Based on Item Cost Rate Generated by Tally in Stock Summary.



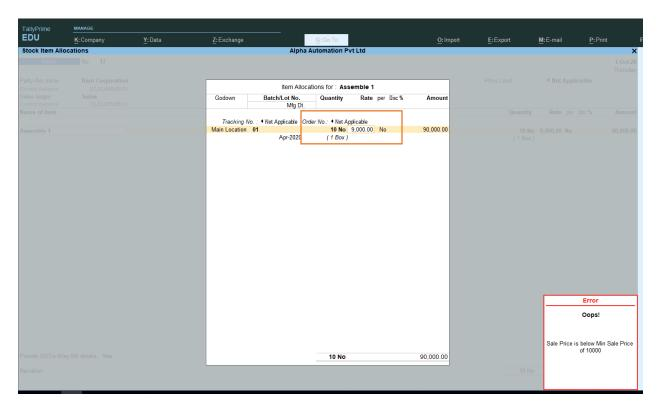




4. Control based on Min Sale Price Defined in Stock Item Master:

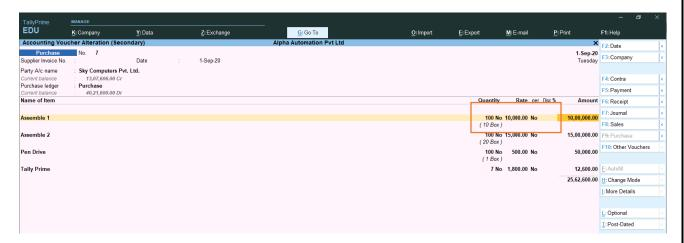


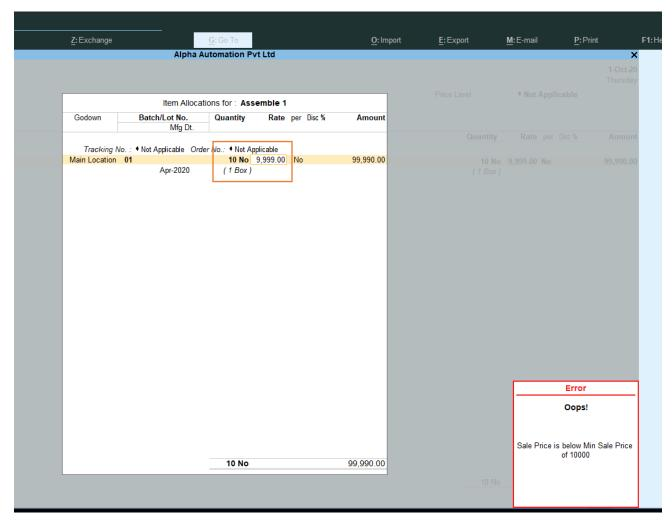




8 Control Based on Last Purchase Price Entered in Purchase Voucher:

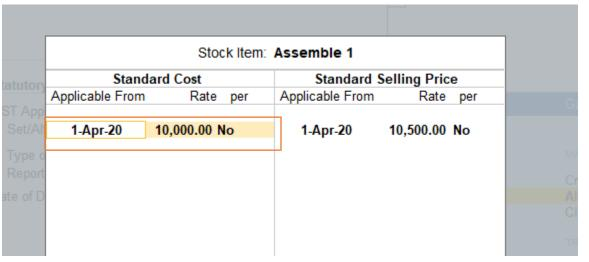


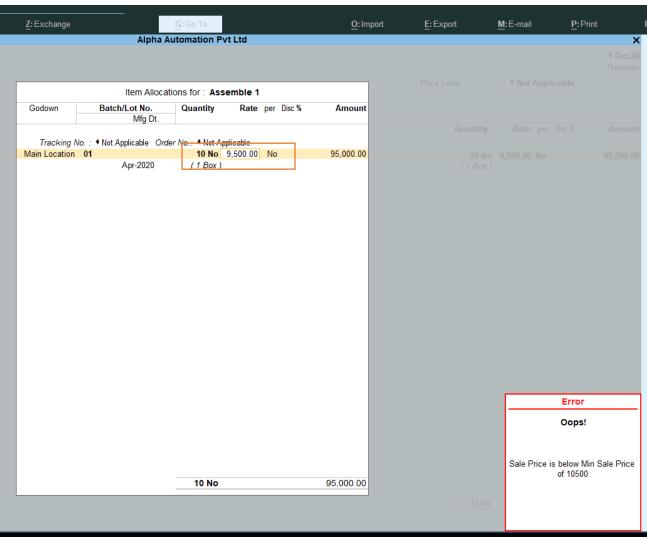




9 Control Based on Standard Selling Price Defied in Stock Item Master:









FAQ

Which version/release of TallyPrime does the add-on support?

This add-on will work only from TallyPrime Release 1.0 onwards.

How will I get support for this add-on?

For any functional support requirements please do write to us on mail@aaplautomation.com or call us at +91-288-2713956/57/58, +91-9023726215/16, 9099908115, 9825036442.

If I need some enhancements / changes to be incorporated for the add-on, whom should I contact?

Please to write to us on <u>mail@aaplautomation.com</u> with your additional requirements and we will revert to you in 24 hours.

Will new features added be available to us?

We offer one year availability of all support and new features free of cost. After one year, nominal subscription cost will be applicable to you to continue to get free support and updates.

What will happen after one year?

There is no fixed annual charge to be payable mandatory. However if any changes are required in our Add-On to make compatible with New Release of TallyPrime then the modification Charges will be applied.

I am using a multi-site. Can I use the same Add-on for all the sites?

No, one Add-on will work only for 1 site. You need to purchase again if you want to use the same Add-on for more sites.

TDL Management screen shows errors with the Add-on. What do I do?

Check whether the error is because of the Add-on or because of clashes between 2 TDLs (An add-on is also a TDL). In case of clashes, disable one or more TDLs and check which TDL has the error. If the Add-on has a problem, you can report it to us.



My Tally went into educational mode after installing the add-on. What do I do? Go into Gateway of Tally \rightarrow Press F1 (Help) \rightarrow TDL & Add-on \rightarrow Press F4 and remove the Add-on from the list and Restart Tally.